Market Outlook

March 19, 2020

Market Cues

Indian markets are likely to open negative tracking global indices and SGX Nifty.

The US stocks moved sharply lower during trading on Wednesday, extending the sell-off seen over the past several sessions. The major averages climbed off their worst levels going into the close but still ended the day sharply lower. The Dow plummeted by 6.3 per cent to 19,899 and the Nasdaq also fell sharply by 4.7 per cent to 6,990

UK stocks plunged on Wednesday as concerns over the coronavirus' impact on businesses and households returned to the forefront. The benchmark FTSE 100 plunged by 4.9 percent to 5,030.

On domestic front, Indian shares fell for the third day running on Wednesday, with key benchmark indexes dropping to their lowest levels in three years, as a spreading coronavirus pandemic threatened to bring the world to a halt. The benchmark BSE Sensex dived by 5.6 percent to 28,870.

News Analysis

 India not obliged to accept WTO panel's report on export schemes, says Comm & Ind Minister

Detailed analysis on Pg2

Investor's Ready Reckoner

Key Domestic & Global Indicators

Stock Watch: Latest investment recommendations on 150+ stocks
Refer Pg5 onwards

Top Picks

Company	Sector	Rating	CMP (₹)	Targe t (₹)	Upside (%)
Hawkins Cooker	Others	Buy	3,952	6,200	56.9
KEI Industries	Miscellaneous	Buy	297	658	121.4
Amber Enterprises	Miscellaneous	Buy	1,114	1,830	64.3
Ultratech Cement	Cement	Buy	3,307	5,373	62.5

More Top Picks on Pg4

Domestic Indices	Chg (%)	(Pts)	(Close)
BSE Sensex	-5.6	-1710	28,870
Nifty	-5.6	-498	8,469
Mid Cap	-4.8	-565	11,105
Small Cap	-1	-197	18,932
Bankex	-7	-1769	23,524

\lambda Angel Broking

Service Truly Personalized

Global Indices	Chg (%)	(Pts)	(Close)
Dow Jones	-6.3	-1,338	19,899
Nasdaq	-4.7	-345	6,990
FTSE	-4.9	-260	5,030
Nikkei	-1.7	-285	16,727
Hang Seng	-4.2	-972	22,292
Shanghai Com	-51	-1.8	2,729

Advances / Declines	BSE	NSE
Advances	963	248
Declines	1,882	1,669
Unchanged	186	95

Volumes (₹ Cr)	
BSE	3,365
NSE	58,226

Net Inflows (₹ Cr)	Net	Mtd	Ytd
FII	-4,700	-32,876	-22,678
*MFs	4,294	11,108	19,542

Top Gainers	Price (₹)	Chg (%)
ZEEL	165	23.7
JUSTDIAL	368	18.1
OIL	83	16.3
NIACL	93	12.5
COCHINSHIP	263	12.5

Top Losers	Price (<i>रॅं</i>)	Chg (%)
IDEA	3	-34.9
INDUSINDBK	460	-23.9
INFRATEL	150	-22.6
QUESS	305	-20.0
EDELWEISS	47	-20.0
As on Mar 18, 2020		





India not obliged to accept WTO panel's report on export schemes, says Comm & Ind Minister

Powered By

India is not obliged to implement recommendations the World Trade Organization's dispute panel has made about the country's export promotion schemes, the government told Parliament on Wednesday.

The panel, in its report issued to members on October 31, 2019, had ruled that India's export-related schemes (including for special economic zones or SEZ) are in the nature of prohibited subsidies under the Agreement on Subsidies and Countervailing Measures and are inconsistent with WTO norms. India appealed at the WTO's appellate body after it was given 180 days to withdraw the SEZ scheme.

Commerce and Industry Minister Piyush Goyal said that due to non-functioning of appellate body (of the WTO's dispute settle mechanism), the appeal has been kept in suspension. Till the appeal is disposed of, India is under no obligation to implement the recommendations of panel. In a separate reply, the Minister also told in the Parliament that India is involved in 15 disputes at the WTO, mostly against the US.

The disputes where India is a complaining party are countervailing duty by the US on Indian steel products; measures by America concerning non-immigrant visas; renewable energy programmes of the US; and import duties imposed on steel and aluminium products by America. WTO disputes where India is a responding party include prohibition by India on import of poultry and poultry products filed by the US, and import duties on certain information and communication technology goods filed by the EU, Japan and Taiwan.

Economic and Political News

- AGR dues: Supreme Court lashes out at DoT, telcos; says must pay all dues
- Vegetable prices surge ahead of mandi closure despite surge in arrivals
- Exporters have started feeling pinch of coronavirus, says industry body

Corporate News

- YES Bank gets Rs 60k-cr line of credit from RBI to resume operations
- NCLT grants 90-day extension to Jet Airways for resolution process
- Airtel, Voda-Idea to pay Rs 7881 crore a year if AGR is staggered

Angel Broking Service Truly Personalized

Top Picks

Company	Market Cap (₹ Cr)	CMP (₹)	Target (₹)	Upside (%)	Rationale
Safari Industries	1,058	473	807	70.6	Third largest brand play in luggage segment Increased product offerings and improving distribution network is leading to strong growth in business. Likely to post robust growth for next 3-4 years
KEI Industries	2,660	297	658	121.4	High order book execution in EPC segment, rising B2C sales and higher exports to boost the revenues and profitability
Hawkins Cooker	2,091	3,952	6,200	56.9	We forecast HCL to report healthy top-line CAGR of ~14% to `976cr over FY19-22E on the back of government initiatives, new product launches, strong brand name and wide distribution network. On the bottom-line front, we estimate ~23% CAGR to `100cr due to strong revenue and operating margin improvement
Ultratech Cement	95,461	3,307	5,373	62.5	Post merger of Century textile's cement division of 13.4mn TPA from H2FY20 company will have ~110mn TPA of capacity with a dominant position in West and central India. We are positive on the long term prospects of the Company given ramp up from acquired capacities and pricing discipline in the industry. Reduction in tax rate for domestic companies to 22% from 30% will improve profitability for the company.
Amber Enterprise	3,502	1,114	1,830	64.3	Market leader in the room air conditioner (RAC) outsourced manufacturing space in. It is a one-stop solutions provider for the major brands in the RAC industry and currently serves eight out of the 10 top RAC brands in India
GMM Pfaudler	3,211	2,197	3,437	56.4	Post the GMM Pfaudler (CMP INR 2542.5) Q3FY20 numbers we are introducing our FY22 EPS estimate of INR 114.5. We raise our target price to INR 2864 (25xFY22E EPS estimate)
ICICI Bank	2,30,418	356	590	65.7	Well capitalized with CAR of 18.1% which gives sufficient room to grow asset base. Faster resolution of NPA would reduce provision cost, which would help to report better ROE.
Asian Paints	1,55,069	1,617	2,118	31.0	Asian Paints (APL) is India's largest paints company. We expect APL to report healthy bottom-line CAGR of ~19% over FY2019-22E due to leadership position, strong brand, wide distribution network ($60,000+$ dealers across the country) and improvement in operating margins (back of falling crude prices).
Bata India	15,381	1,197	1,800	50.4	We expect Bata India to report net revenue CAGR of ~11% to ~`3,974cr over FY2019-22E mainly due to increasing brand consciousness among Indian consumers, new product launches, higher number of store additions in tier II/ III cities and focus on high growth women's segment. Further, on the bottom-line front, we expect CAGR of ~20% to ₹562cr over the same period on the back of margin improvement (increasing premium product sales).

Fundamental Call

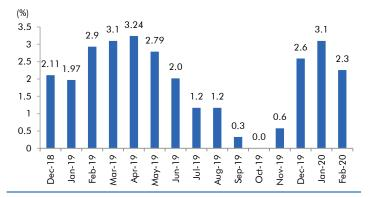
Company	Market Cap (₹ Cr)	CMP (₹)	Target (₹)	Upside (%)	Rationale
CCL Products	2,367	178	360	102.3	CCL is likely to maintain the strong growth trajectory over FY18-20 backed by capacity expansion and new geographical foray
LT Finance Holding	12,600	63	150	138.7	L&T Fin's new management is on track to achieve ROE of 18% by 2020 and recent capital infusion of `3000cr would support advance growth.
Inox Wind	466	21	NA	NA	We expect Inox Wind to report exponential growth in top-line and bottom-line over FY19-20E. The growth would be led by changing renewable energy industry dynamics in favor of wind energy segment viz. changes in auction regime from Feed-In-Tariff (FIT) to reverse auction regime and Government's guidance for 10GW auction in FY19 and FY20 each.
Jindal Steel & Power Limited	10,343	101	NA	NA	We expect JSPL's top line to grow at 27% CAGR over FY19-FY20 on the back of strong steel demand and capacity addition. On the bottom line front, we expect JSPL to turn in to profit by FY19 on back of strong operating margin improvement.
RBL Bank	8,468	167	NA	NA	We believe advance to grow at a healthy CAGR of 35% over FY18-20E. Below peers level ROA (1.2% FY18) to expand led by margin expansion and lower credit cost.
Shriram Transport Finance	15,599	688	NA	NA	SHTF is in the sweet spot with benefits from stronger CV volumes, NIMs unaffected by rising bond yields on the back of stronger pricing power and an enhancing ROE by 750bps over FY18- 20E, supported by decline in credit cost.

Macro watch



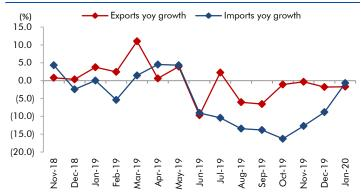
Source: CSO, Angel Research

Exhibit 3: Monthly CPI inflation trends

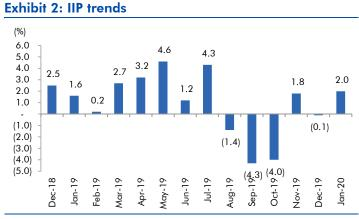


Source: MOSPI, Angel Research

Exhibit 5: Exports and imports growth trends







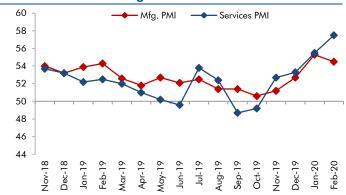
Powered By

Source: MOSPI, Angel Research

Angel Broking

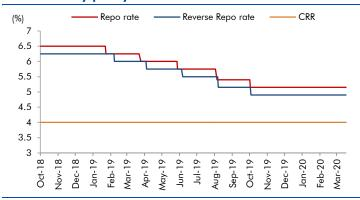
Service Truly Personalized

Exhibit 4: Manufacturing and services PMI



Source: Market, Angel Research; Note: Level above 50 indicates expansion

Exhibit 6: Key policy rates



Source: RBI, Angel Research

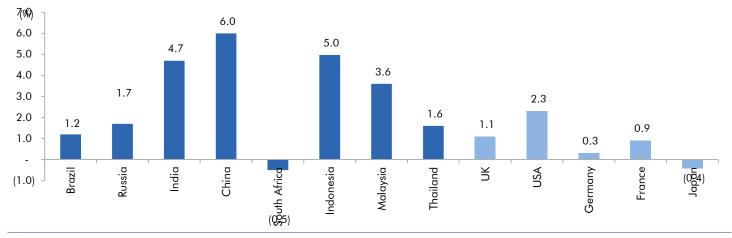
Global watch

🚵 Angel Broking

Service Truly Personalized

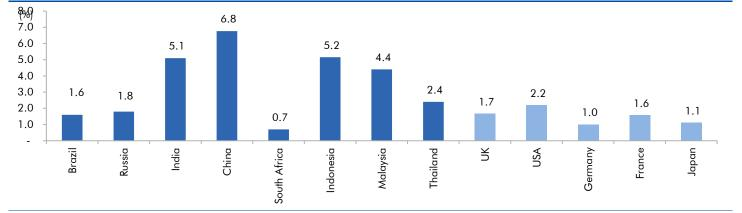
Powered By





Source: Bloomberg, Angel Research

Exhibit 2: 2017 GDP Growth projection by IMF (%, yoy) across select developing and developed countries



Source: IMF, Angel Research

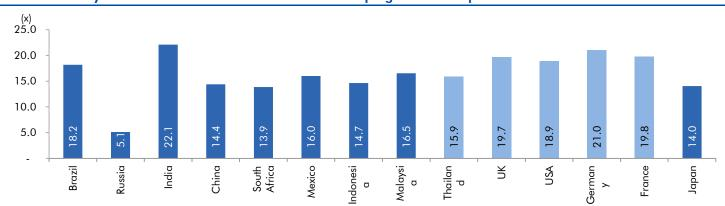


Exhibit 3: One year forward P-E ratio across select developing and developed countries

Source: IMF, Angel Research As of 18 March, 2020



				Return	ns (%)
Country	Name of index	Closing price	1M	3M	1YR
Brazil	Bovespa	82678	-28.3	-24.1	-17.3
Russia	Micex	2267	-27.1	-24.8	-9.1
India	Nifty	9197	-24.1	-23.7	-19.5
China	Shanghai Composite	2789	-6.5	-7.7	-9.9
South Africa	Тор 40	36444	-30.2	-28.2	-26.8
Mexico	Mexbol	36637	-18.5	-17.5	-13.3
Indonesia	LQ45	732	-23.3	-27.4	-28.6
Malaysia	KLCI	1281	-16.7	-19.9	-24.2
Thailand	SET 50	689	-32.8	-34.4	-35.9
USA	Dow Jones	23185	-20.7	-18.0	-10.5
UK	FTSE	5366	-27.8	-28.7	-26.5
Japan	Nikkei	17002	-26.7	-29.4	-21.2
Germany	DAX	9232	-33.0	-30.5	-20.8
France	CAC	4118	-32.3	-31.0	-23.9

Source: Bloomberg, Angel Research As of 18 March, 2020



Exhibit 7: Historical Angel Top Picks/Fundamental Calls

Date Added	Top Picks/Fundamental	Stocks	Reco Price	Target/Revised Price	Current Status
11-03-2020	Top Picks	Asian Paints	1,864	2,118	Open
30-10-2019	Top Picks	Ultratech Cement	4,481	5,373	Open
25-02-2020	Top Picks	Larsen Toubro	1,250		Closed(25/02/2020)
29-10-2019	Top Picks	Larsen Toubro	1,365	1,689	Open
28-01-2020	Top Picks	Hawkins Cooker	4,332	4,732	Open
13-01-2020	Top Picks	Hawkins Cooker	3,591	4,353	Open
06-06-2019	Fundamental	Inox Wind	55		Hold
10-08-2018	Top Picks	Inox Wind	107	127	Open
08-11-2019	Top Picks	TTK Prestige	6075		Closed(08/11/2019)
30-11-2018	Top Picks	TTK Prestige	7,206	8,200	Open
09-08-2018	Top Picks	TTK Prestige	6,206	7,500	Open
07-10-2019	Fundamental	Aurobindo Pharma	460		Closed(07/10/2019)
26-09-2019	Fundamental	Aurobindo Pharma	610		Hold
07-09-2019	Top Picks	Aurobindo Pharma	759	870	Open
06-07-2018	Top Picks	Aurobindo Pharma	603	780	Open
11-03-2020	Top Picks	RBL Bank	227		Hold
31-10-2019	Top Picks	RBL Bank	312	410	Open
22-07-2019	Top Picks	RBL Bank	500	650	Open
04-04-2019	Top Picks	RBL Bank	649	775	Open
30-08-2018	Top Picks	RBL Bank	626	690	Open
06-07-2018	Top Picks	RBL Bank	565	670	Open
02-12-2019	Fundamental	Yes Bank	64		Closed(02/12/2019)
18-07-2019	Fundamental	Yes Bank	98		Hold
30-04-2019	Fundamental	Yes Bank	168		Hold
25-01-2019	Top Picks	Yes Bank	214	280	Open
27-07-2019	Top Picks	Yes Bank	370	435	Open
06-07-2018	Top Picks	Yes Bank	348	418	Open
05-10-2019	Fundamental	Jindal Steel & Power	94		Hold
24-05-2019	Top Picks	Jindal Steel & Power	152	250	Open
07-02-2019	Top Picks	Jindal Steel & Power	135	249	Open
15-11-2018	Top Picks	Jindal Steel & Power	175	320	Open
30-06-2018	Top Picks	Jindal Steel & Power	222	350	Open
11-03-2020	Top Picks	Shriram Transport Finance Com	987		Hold
05-02-2020	Top Picks	Shriram Transport Finance Com	1,047	1410	Open
22-01-2020	Fundamental	Shriram Transport Finance Com	1,090	1410	Hold
30-10-2019	Top Picks	Shriram Transport Finance Com	1,156	1410	Open
07-08-2019	Top Picks	Shriram Transport Finance Com	1,000	1385	Open
25-05-2019	Top Picks	Shriram Transport Finance Com	1,106	1470	Open
20-06-2018	Top Picks	Shriram Transport Finance Com	1,466	1,764	Open



Exhibit 8: Historical Angel Top Picks/Fundamental Calls

Current Status	Target/Revised Price	Reco Price	Stocks	Top Picks/Fundamental	Date Added
Open	1800	1,411	Bata India	Top Picks	12-03-2020
Closed(06/02/2020)		1,856	Bata India	Fundamental	06-02-2020
Hold	1,865	1,538	Bata India	Fundamental	03-09-2019
Open	1,525	1,310	Bata India	Top Picks	03-08-2019
Open	1,479	1,189	Bata India	Top Picks	13-02-2019
Open	1,243	1,008	Bata India	Top Picks	03-11-2018
Open	1,007	918	Bata India	Top Picks	30-07-2018
Open	955	842	Bata India	Top Picks	23-07-2018
Open	948	862	Bata India	Top Picks	01-07-2018
Open	896	779	Bata India	Top Picks	18-06-2018
Open	1,830	1,540	Amber Enterprises	Top Picks	31-01-2020
Hold		1,209	Amber Enterprises	Fundamental	09-01-2020
Open	1100	901	Amber Enterprises	Top Picks	25-09-2019
Open	910	637	Amber Enterprises	Top Picks	16-02-2019
Open	1135	939	Amber Enterprises	Top Picks	08-08-2018
Open	1,230	1,026	Amber Enterprises	Top Picks	14-06-2018
Closed(07/11/2019)		580	M&M	Top Picks	07-11-2019
Open	724	550	M&M	Top Picks	09-08-2019
Open	850	626	M&M	Top Picks	15-02-2019
Open	1050	918	M&M	Top Picks	07-06-2018
Open	990	860	M&M	Top Picks	04-05-2018
Closed(22/01/2020)		1244	HDFC Bank	Fundamental	22-01-2020
Hold	1390	1278	HDFC Bank	Fundamental	20-01-2020
Open	1390	1241	HDFC Bank	Top Picks	23-10-2019
Open	2620	2264	HDFC Bank	Top Picks	23-07-2019
Open	2500	2145	HDFC Bank	Top Picks	22-01-2019
Open	2350	2158	HDFC Bank	Top Picks	24-07-2018
Open	2315	1944	HDFC Bank	Top Picks	02-05-2018
Closed(17/08/2018)	1016	573	Matrimony.com Ltd	Top Picks	04-05-2018
Open	984	781	Matrimony.com Ltd	Top Picks	20-04-2018
Closed(31/01/2020)		138	Parag Milk Foods Limited	Top Picks	31-01-2020
Open	200	149	Parag Milk Foods Limited	Top Picks	25-10-2019
Open	306	190	Parag Milk Foods Limited	Top Picks	07-08-2019
Open	359	211	Parag Milk Foods Limited	Top Picks	12-02-2019
Open	330	256	Parag Milk Foods Limited	Top Picks	06-11-2018
Open	410	310	Parag Milk Foods Limited	Top Picks	15-05-2018

AR

Exhibit 9: Historical Angel Top Picks/Fundamental Calls

Date Added	Top Picks/Fundamental	Stocks	Reco Price	Target/Revised Price	Current Status
16-04-2018	Top Picks	Parag Milk Foods Limited	249	333	Open
29-02-2020	Top Picks	GMM Pfaudler Limited	2,528	3,437	Open
19-02-2020	Fundamental	GMM Pfaudler Limited	3,255	3,437	Hold
07-02-2020	Top Picks	GMM Pfaudler Limited	2,925	3,437	Open
04-02-2020	Fundamental	GMM Pfaudler Limited	2,979		Hold
29-01-2020	Top Picks	GMM Pfaudler Limited	2,528	2,864	Open
15-01-2020	Fundamental	GMM Pfaudler Limited	1,986		Hold
19-11-2019	Top Picks	GMM Pfaudler Limited	1688	2059	Open
23-09-2019	Top Picks	GMM Pfaudler Limited	1520	1740	Open
11-06-2019	Top Picks	GMM Pfaudler Limited	1470	1570	Open
13-03-2019	Top Picks	GMM Pfaudler Limited	1265	1400	Open
27-08-2018	Top Picks	GMM Pfaudler Limited	1,170	1,287	Open
18-08-2018	Top Picks	GMM Pfaudler Limited	1,024	1,200	Open
07-08-2018	Top Picks	GMM Pfaudler Limited	984	1,100	Open
29-06-2018	Fundamental	GMM Pfaudler Limited	932	1,020	Open
14-05-2018	Fundamental	GMM Pfaudler Limited	818	900	Open
06-04-2018	Fundamental	GMM Pfaudler Limited	712	861	Open
06-12-2019	Fundamental	Ashok Leyland	75		Closed(06/12/2019)
06-06-2019	Fundamental	Ashok Leyland	70		Hold
17-08-2018	Top Picks	Ashok Leyland	128	156	Open
07-03-2018	Fundamental	Ashok Leyland Ltd	139	163	Closed (26/04/2018)
16-12-2019	Fundamental	Greenply Industries	160		Closed(16/12/2019)
31-05-2018	Fundamental	Greenply Industries	256	364	Open
03-03-2018	Fundamental	Greenply Industries	340	395	Open
43816	Top Picks	Safari Industries	623	807	Open
27-08-2018	Top Picks	Safari Industries	974	1,071	Open
14-08-2018	Top Picks	Safari Industries	868	1,000	Open
07-08-2018	Top Picks	Safari Industries	788	870	Open
16-07-2018	Top Picks	Safari Industries	693	800	Open
16-04-2018	Top Picks	Safari Industries	651	750	Open
21-02-2018	Top Picks	Safari Industries	532	650	Open
31-05-2018	Top Picks	HSIL Ltd	348		Closed (31/05/2018)
16-02-2018	Top Picks	HSIL Ltd	433	510	Open
04-11-2019	Fundamental	Elantas Beck India Ltd.	2500		Closed(04/11/2019)
07-02-2018	Fundamental	Elantas Beck India Ltd.	2155	2500	Open



Exhibit 10: Historical Angel Top Picks/Fundamental Calls

Current Status	Target/Revised Price	Reco Price	Stocks	Top Picks/Fundamental	Date Added
Open	590	497	ICICI Bank	Top Picks	02-03-2020
Hold	590	536	ICICI Bank	Fundamental	27-01-2020
Open	590	526	ICICI Bank	Top Picks	09-12-2019
Open	532	437	ICICI Bank	Top Picks	29-10-2019
Open	490	431	ICICI Bank	Top Picks	25-05-2019
Open	460	343	ICICI Bank	Top Picks	15-02-2019
Open	411	307	ICICI Bank	Top Picks	30-07-2018
Open	416	352	ICICI Bank	Top Picks	01-02-2018
Closed(06/03/2020)		75	Aditya Birla Capital	Fundamental	06-03-2020
Open	118	93	Aditya Birla Capital	Fundamental	06-09-2019
Open	118	89	Aditya Birla Capital	Top Picks	09-08-2019
Open	130	102	Aditya Birla Capital	Top Picks	04-06-2019
Open	218	167	Aditya Birla Capital	Top Picks	01-02-2018
Open	360	278	CCL Products	Fundamental	04-01-2018
Closed (29/01/2020)		1,449	Nilkamal Ltd	Fundamental	03-01-2018
Open	2178	1880	Nilkamal Ltd	Fundamental	03-01-2018
Closed (15/01/2018)	850	693	Capital First Ltd	Fundamental	01-01-2018
Closed	247	205	Shreyans Industries Ltd	Fundamental	30-12-2017
Closed (09/05/2018)	160		Prism Cement Ltd	Fundamental	09-05-2018
	131	118	Prism Cement Ltd	Fundamental	21-12-2017
Closed (17/01/2018)	114	92	Menon Bearings Limited	Fundamental	18-12-2017
Closed (09/02/2018)	244	188	Ruchira Papers Ltd.	Top Picks	14-12-2017
Closed(17/05/2018)		280	Century Plyboards India	Top Picks	17-05-2018
Open	400	317	Century Plyboards India	Top Picks	28-11-2017
Closed(18/06/2018)		85	LT Foods	Top Picks	19-12-2017
	96	74	LT Foods	Top Picks	06-11-2017
Closed (01/12/2017)	1277	1111	Endurance Technologies Ltd	Fundamental	16-10-2017
Closed (30/01/2020)		154	GIC Housing	Fundamental	30/01/2020
Hold		252	GIC Housing	Fundamental	06-06-2019
Open	655	533	GIC Housing	Top Picks	11-09-2017
Closed (28/01/2020)		29	Music Broadcast Limited	Fundamental	28-01-2020
Hold		58	Music Broadcast Limited	Fundamental	06-06-2019
Open	475	404	Music Broadcast Limited	Top Picks	10-10-2017
Open	434	368	Music Broadcast Limited	Top Picks	20-07-2017
Hold			L&T Finance Holding	Fundamental	
Open	210	171	L&T Finance Holding	Fundamental	03-05-2018
Closed (28/8/2017)	179	149	L&T Finance Holdings Ltd	Fundamental	07-07-2017



Exhibit 11: Historical Angel Top Picks/Fundamental Calls

Current Status	Target/Revised Price	Reco Price	Stocks	Top Picks/Fundamental	Date Added
Closed (1/3/2018)	564	478	Syngene International	Fundamental	06-07-2017
Closed(28/01/2020)		7,065	Maruti	Top Picks	28-01-2020
Open	7,783	5558	Maruti	Top Picks	30-07-2019
Open	8,552	6705	Maruti	Top Picks	29-10-2018
Open	10820	9315	Maruti	Top Picks	27-07-2017
Closed (12/03/2018)	100	127	Karur Vysya Bank	Top Picks	05-06-2017
Open	658	517	KEI Industries	Top Picks	21-01-2020
Hold		542	KEI Industries	Fundamental	13-11-2019
Open	556	464	KEI Industries	Top Picks	07-08-2019
Open	486	349	KEI Industries	Top Picks	12-02-2019
Open	589	481	KEI Industries	Top Picks	23-05-2018
Open	508	433	KEI Industries	Top Picks	21-05-2018
Open	486	400	KEI Industries	Top Picks	25-01-2018
Open	207	167	KEI Industries	Top Picks	04-01-2017
Closed (31/05/2018)		1978	Alkem Lab	Top Picks	31-05-2018
Open	2441	1700	Alkem Lab	Top Picks	01-12-2016
Closed (18/02/2018)	534	267	Asian Granito	Top Picks	17-10-2016
Closed (17/05/2018)		460	TV Today Network	Top Picks	17-05-2018
Open	603	297	TV Today Network	Top Picks	04-08-2016
Closed(30/01/2019)		162	DHFL	Fundamental	30-01-2019
Open	720	189	DHFL	Top Picks	05-04-2016
Closed(25/06/2018)		207	Navkar Corporation	Top Picks	25-06-2018
Open	265	207	Navkar Corporation	Top Picks	05-01-2016
Closed(09/12/2019)		813	Blue Star	Top Picks	09-12-2019
Open	867	357	Blue Star	Top Picks	08-12-2015
Closed(28/01/2020)		229	Siyaram Silk Mills	Fundamental	29-01-2020
Hold		337	Siyaram Silk Mills	Fundamental	06-06-2019
Open	851	186	Siyaram Silk Mills	Top Picks	30-10-2015

Research Team Tel: 022 - 39357800

E-mail: research@angelbroking.com

Angel Broking

Service Truly Personalized

Website: <u>www.angelbroking.com</u>

Powered By

DISCLAIMER:

Angel Broking Limited (hereinafter referred to as "Angel") is a registered Member of National Stock Exchange of India Limited, Bombay Stock Exchange Limited, Metropolitan Stock Exchange Limited, Multi Commodity Exchange of India Ltd and National Commodity & Derivatives Exchange Ltd It is also registered as a Depository Participant with CDSL and Portfolio Manager and Investment Adviser with SEBI. It also has registration with AMFI as a Mutual Fund Distributor. Angel Broking Limited is a registered entity with SEBI for Research Analyst in terms of SEBI (Research Analyst) Regulations, 2014 vide registration number INH000000164. Angel or its associates has not been debarred/ suspended by SEBI or any other regulatory authority for accessing /dealing in securities Market. Angel or its associates/analyst has not received any compensation / managed or co-managed public offering of securities of the company covered by Analyst during the past twelve months.

This document is solely for the personal information of the recipient, and must not be singularly used as the basis of any investment decision. Nothing in this document should be construed as investment or financial advice. Each recipient of this document should make such investigations as they deem necessary to arrive at an independent evaluation of an investment in the securities of the companies referred to in this document (including the merits and risks involved), and should consult their own advisors to determine the merits and risks of such an investment.

Reports based on technical and derivative analysis center on studying charts of a stock's price movement, outstanding positions and trading volume, as opposed to focusing on a company's fundamentals and, as such, may not match with a report on a company's fundamentals. Investors are advised to refer the Fundamental and Technical Research Reports available on our website to evaluate the contrary view, if any

The information in this document has been printed on the basis of publicly available information, internal data and other reliable sources believed to be true, but we do not represent that it is accurate or complete and it should not be relied on as such, as this document is for general guidance only. Angel Broking Limited or any of its affiliates/ group companies shall not be in any way responsible for any loss or damage that may arise to any person from any inadvertent error in the information contained in this report. Angel Broking Limited has not independently verified all the information contained within this document. Accordingly, we cannot testify, nor make any representation or warranty, express or implied, to the accuracy, contents or data contained within this document. While Angel Broking Limited endeavors to update on a reasonable basis the information discussed in this material, there may be regulatory, compliance, or other reasons that prevent us from doing so.

This document is being supplied to you solely for your information, and its contents, information or data may not be reproduced, redistributed or passed on, directly or indirectly.

Neither Angel Broking Limited, nor its directors, employees or affiliates shall be liable for any loss or damage that may arise from or in connection with the use of this information.